ZXSe Range Data Sheet

Analogue addressable fire alarm control panel

Product Overview

The ZXSe range of analogue addressable fire alarm control panels have been designed and constructed around proven and reliable microprocessor technology. This simple approach has produced a modular, scalable fire alarm platform suitable for protecting all types of premises.

by Honeywell

Supporting a total of five industry leading protocols, Apollo, Hochiki ESP, Nittan, Morley-IAS and System Sensor, allows fire detection devices to be independently selected based on performance or aesthetic appeal.



Panel Features

The ZXSe range of intelligent fire alarm control panels has been designed to assist with the normal operation of a fire detection system. Standard weekly testing is available through a simple menu structure allowing selection of the zones to be tested either with or without activation of the output relays or sounders.

Additionally, the status of individual devices can be analysed to determine whether cleaning or replacement is required.

As the installation grows the ZXSe panel can expand with the building or site by adding additional devices, loop cards, printers or repeater panels. Additionally, further ZXSe panels can be networked together allowing an even bigger system to be created.

Remote (or local) printers can easily be connected to provide a paper copy of events as and when they occur or provide a historical record.

- · All major device manufacturers devices supported
- Optional, local or remote printers
- Walk test facility
- Provide up to 72hr stand-by (subject to verification)

Software Features

The initial installation of the system is aided by sophisticated features like AUTOLEARN. An internal routine that will automatically detect all the devices on the detection and peripheral loops saving valuable commissioning time.

An off-line Windows[™] configuration tool is included to further enhance the process, making text entry and specific, complex device programming easier. Complex cause and effect programming is simplified through a clearly designed user interface. Once completed the configuration of the panel can be saved for future reference. Enhanced features allow the complete archiving of the control panel history log.

- Event logic facilitates complex cross-panel programming
- Auto-learn facility allows rapid and accurate commissioning of devices
- Windows[™] configuration tool allows off-site programming
- · Facility to print history and event logs

Networking Features

The Morley-IAS network is a unique, robust protocol that can be used over long distances, and utilise many different types of fire resistant cabling. All versions of the ZXSe range can be connected together creating a network of up to 99 control panels. The flexible network can be configured in two ways:

- Shared Zone System Each networked control panel shares information
- Report & Control System For multiple building sites where information is presented at the local and master panels only
- A compliant fault tolerant network can be created using the additional, optional Hi-485 network card
- 99 panel network allows systems in excess of 60,000 devices to be managed

User Interface

A quick glance enables users to assess the condition of the fire alarm system. Alarm and Fault conditions are highlighted by LEDs and supported by enhanced text descriptions on the LCD display. Clearly labelled buttons allow users to quickly manipulate the system providing both audible and tactile feedback of successful operations.

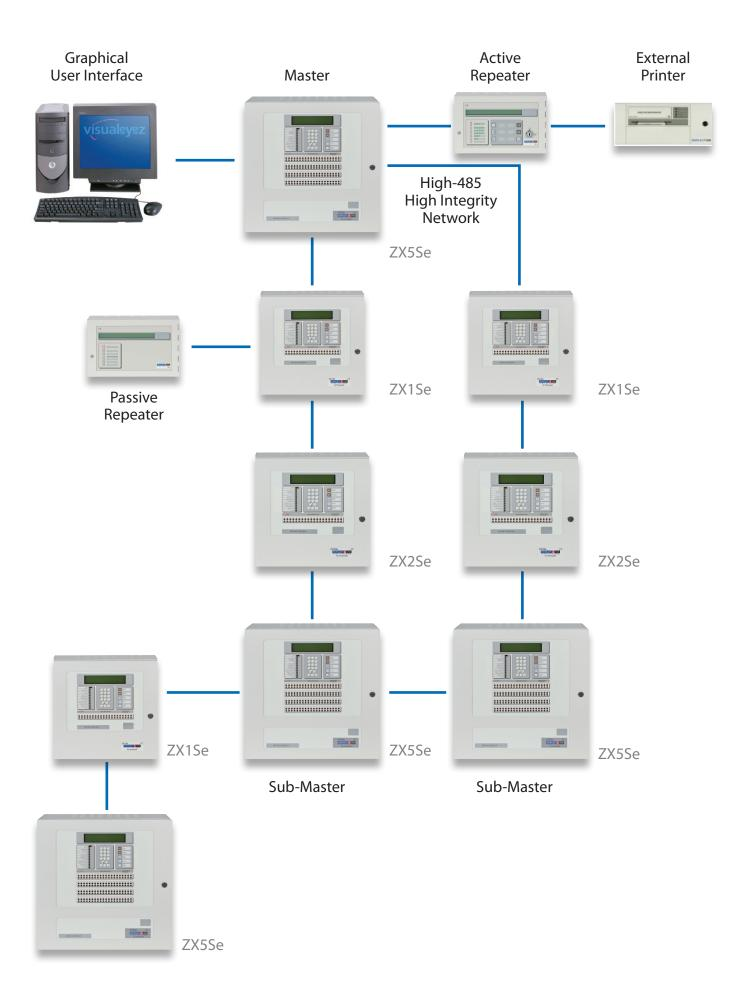
The panel has 3 access levels. Level 1 is unprotected and allows basic user functions. Level 2 is passcode protected and allows more advanced user functions. Level 3 is protected by a different passcode and allows programming functions.

- 4x40 Character LCD alphanumeric display with back-light
- Up to 200 zone LEDs (by special request)
- Up to 10 individual level 2 user access codes
- Optional lockable glass door provides added security/protection

Key Features

- Multi-protocol
- Modular concept
- Simple, robust design to EN54 Parts 2 & 4
- Intuitive to use
- Easy to maintain
- Easy to expand
- Easy to network
- Easy to install
- Easy to configure

ZXSe System Example



Hardware Features

	ZX1Se	ZX2Se	ZX5Se
Zones	200 (max)	200 (max)	200 (max)
LED Type Zonal Indicators FIRE/FAULT/TEXT/DISABLED	20	20	20 (Up to 200 available on special request)
Internal Sounder	\checkmark	\checkmark	✓
User Controls	Sound Alarms, Silence/Resound, Mute Buzzer, Accept, System Reset		
Programming Controls	Alphanumeric multi- level keypad	Alphanumeric multi- level keypad	Alphanumeric multi- level keypad
LED Type General Panel Status Indicators	FIRE, FAULT, Acknowledged, Disablement, Test, Sounder Fault, Delayed Mode, Relays Disabled, Earth Fault, System/CPU Fault, Sounders Disabled, Alarms Silenced, Supply Fault, Power		
Serial Interface	2 serial ports with connections for optional RS485 or RS232 plug-in communication cards		3 serial ports with connections for optional RS485 or RS232 plug-in communication cards
Auxiliary Relays	1 fault and 1 fire relay voltage free, changeover outputs contacts rated at 24V AC/DC, 1A, 0.6 PF maximum		EN54 format at 1 fault relay and 1 programmable relay voltage free, changeover outputs contacts rated at 24V AC/DC, 1A, 0.6 pF maximum
Sounder Outputs	2 programmable outputs monitoring. 1A maximum (Maximum total load 1.3 <i>A</i>	n per output	4 Programmable outputs. Open and short circuit monitoring. 1A maximum per output (Maximum total load 1.3A)

Protocol Devices

Each panel is capable of supporting Apollo (Xplorer, XP95 & Discovery), Hochiki ESP, Nittan, Morley-IAS and System Sensor protocol devices.¹

ZX1Se Loop Capacity: ZX2Se Loop Capacity: ZX5Se Loop Capacity:		1 loop 460mA maximum 1 or 2 loops 460mA per loop maximum 1 to 5 loops 460mA per loop maximum			
		талт	um		
Number of Devices	Apollo Protocol	Hochiki Protocol	System Sensor Protocol	Nittan Protocol	Morley Protocol
126	\checkmark	\checkmark		\checkmark	
198			\checkmark		\checkmark

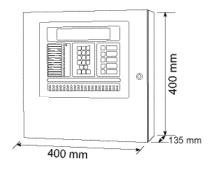


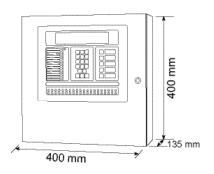
Mechanical ZX1Se

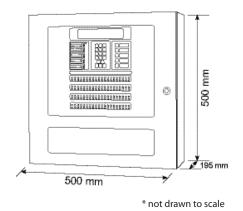
ZX2Se

ZX5Se

Dimensions (mm)	400 x 400 x 135 (H x W x D)	400 x 400 x 135 (H x W x D)	500 x 500 x 195 (H x W x D)	
Weight (without batteries)	10 kg	10 kg	20 kg	
Colour	RAL 9002 - Grey White	RAL 9002 - Grey White	RAL 9002 - Grey White	
Environmental Operating Limits: Temperature	0° C to + 40°C	0° C to + 40°C	0° C to + 40°C	
Humidity	85% non-condensing (max)	85% non-condensing (max)	85% non-condensing (max)	
Construction	Sheet steel painted, sealed to IP30	Sheet steel painted, sealed to IP30	Sheet steel painted, sealed to IP30	
Cable Entry	14 x 20mm knock-outs in top of cabinet 2 x 20mm knock-outs in bottom of cabinet		24 x 20mm knock-outs top 24 x 20mm knock-outs botto	







Electrical

ZX1Se

ZX2Se

ZX5Se

Operating Voltage	230V AC 50Hz (+10%,-15%)	230V AC 50Hz (+10%,-15%)	230V AC 50Hz (+10%,-15%)
Maximum PSU Rating	•	A total, comprised of 2.5A min @ 25V nel and loop supply) 1.75A min charger current	
Loop Load	460mA maximum	460mA per loop maximum	460mA per loop maximum
Stand-by Batteries: Minimum Capacity Maximum Capacity	2 x 12V 7Ah 2 x 12V 12Ah	2 x 12V 7Ah 2 x 12V 12Ah	2 x 12V 12Ah 2 x 12V 24Ah
Panel Designed to Meet EN54-4 Charging Requirements For Larger Batteries if Required	up to max 38Ah²	up to max 38Ah ²	up to max 38Ah ^{2&3}

Notes

¹ Multiple sensor protocols cannot be used in the panel simultaneously. However, different panels on the same network can support different protocols

² Separate battery box required

³ Please contact your local business manager if there is a requirement to charge batteries >38Ah

Part Numbers

Panels

722-001-301	ZX1Se Fire Alarm Control Panel
720-001-301	ZX2Se Fire Alarm Control Panel
721-001-301	ZX5Se Fire Alarm Control Panel

Accessories

795-066-100	Apollo XP95 & Discovery Loop Driver Card 460mA	795-014	4 Way Programmable Relay Module, PCB Only
795-048	Apollo S90 Loop Driver Card	795-015	4 Way Programmable Sounder Module,
795-058-105	Hochiki ESP Loop Driver Card 460mA		PCB Only
795-044-001	Nittan Loop Driver Card	795-029	8 Way Programmable Input Module,
795-068-100	System Sensor Loop Driver Card 460mA		PCB Only
795-072-100	Morley-IAS Loop Driver Card 460mA	795-038-001	Hi-485 Communication Module,
795-005	RS232 Communication Card		PCB Only
795-004-001	RS485 Communication Card	795-065	40 Way Programmable Mimic Interface
795-077-020	20 Zone LED Display Indicator Card		Module, PCB Only
795-077-060	60 Zone LED Display Indicator Card	709-601-001	ZXr-A Active Repeater. LCD, System
795-051-001	Internal Printer		Status Indicators and User Controls for
797-061	ZX1Se Bezel Kit		Silence, Reset, Mute and Evacuate All
797-063	ZX1Se Glass Door Kit		Activated by a Key Switch
797-061	ZX2Se Bezel Kit	709-701-001	ZXr-P Passive Repeater. LCD and System
797-063	ZX2Se Glass Door Kit		Status Indicators
797-062	ZX5Se Bezel Kit	020-600-002	Bezel Kit for ZXr Series Repeaters
797-064	ZX5Se Glass Door Kit	795-060-002	External Remote Printer Module
020-891	USB Isolated Upload/Download Lead	795-057	MODBUS Interface Unit
797-077	ZX1SE/ZX2SE Battery Box	795-067-001	Paging System Interface Module. Suitable
797-078	ZX5SE Battery Box		for SCOPE, ASCOM/TELENOVA

Fire System Compatibility

Morley-IAS is fully committed to offering practical solutions and supporting products that enhance your buildings control systems.

For further details on these or any other Morley-IAS products please contact your local distributor, Morley-IAS Business Manager or via our contact details found below. Morley-IAS by Honeywell - Providing a control panel solution, for fire industry professionals, committed to supporting our device partners.







Charles Avenue Burgess Hill West Sussex RH15 9UF UK

NITTAN

T: +44 (0) 1444 235 556 F: +44 (0) 1273 376 894 E: sales@morleyias.co.uk www.morley-ias.co.uk